

EARNINGS RELEASE Q2 2023

August 10, 2023





HIGHLIGHTS

Q2 - 2023

- Quarterly figures impressively confirm our strategy
- Orderbook remains high with EUR 1.2 bn
- Strengthened our position as a European premium player in leisure vehicles
- Medium-term planning (2023 2027) as part of the Capital Markets Day presented in June
- Rent and Travel our digital rental brand remains on growth course
- Major investment in capacity expansions progressing
- Outlook 2023 confirmed

EUR 385.7 mill.





8,275 Units sold

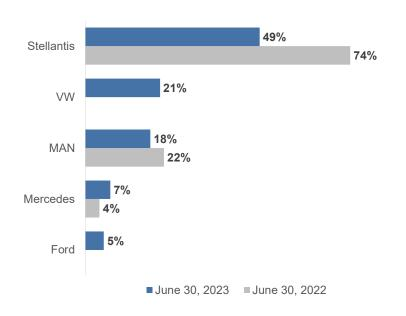
9.6 % EBITDA margin



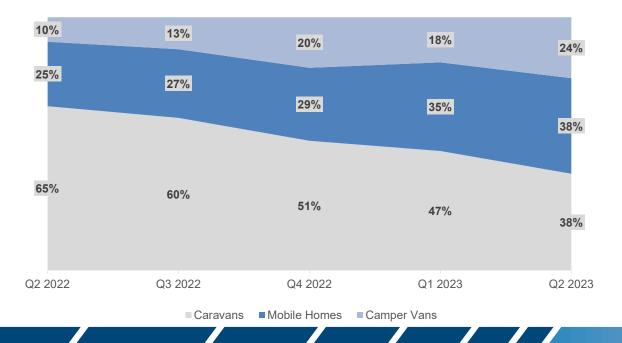


HIGHER SHARE OF MOBILE HOMES AND CAMPER VANS PREMIUM SEGMENT - CHASSIS STRATEGY

INCREASED SHARES OF NEW CHASSIS

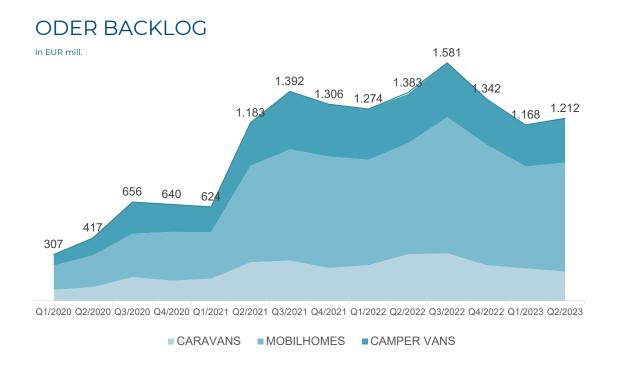


CHANGE IN PRODUCT MIX





CUSTOMER SATISFACTION AND DELIVERY TIMES ORDERBOOK REMAINS AT HIGH LEVELS



- Normalization of order backlog through increased capacity and chassis strategy
- Shorter delivery times lead to higher customer satisfaction
- EUR 1.2 bn corresponds to 25,183 units (previous year: EUR 1.3 bn or 36,610 units).
- The share of motorhomes and camper vans increased from 50% to 61% of the order backlog in units or to over 80 % in terms of value.



TOP POSITIONED IN THE REGISTRATION STATISTICS

MARKET SHARE



EUROPE

#3

10 % marketshare

17 % marketshare

9 % marketshare

GERMANY

#3

12 % marketshare

#1

19 % marketshare

9 % marketshare

DATA END OF JUNE 2023 SOURCE: WWW.CIVD.DE



MOBILE HOMES (SEMI INTEGRATED)

CAMPER VANS

WEINSBERS

Dein Urlaub!

EUROPE

7 % marketshare

#5

8 % marketshare

GERMANY

#5

5 % marketshare

#3

8 % marketshare

10 % marketshare

7 % marketshare





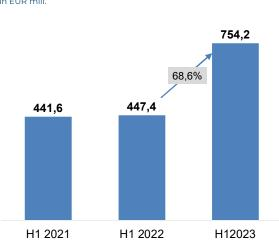
FINANCIALS

STRONG REVENUE GROWTH IN H1 2023 CHASSIS STRATEGY DRIVES TOP LINE

- Availability in chassis and vans leads to a significant change in the product mix towards higher priced motorhomes and camper vans
- Inflation-related price increases drove top line additionally

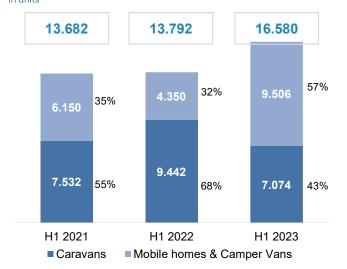
REVENUE GROWTH

In EUR mill.

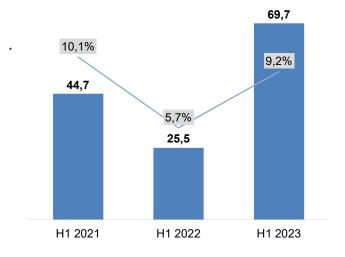


UNITS SOLD

In units



ADJ. FBITDA & FBITDA MARGIN

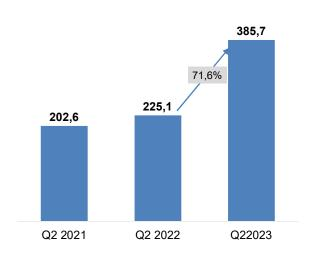




Q2 SNAPSHOT

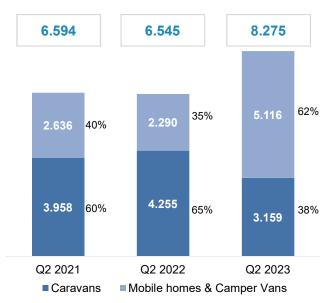
REVENUE GROWTH

In EUR mill.

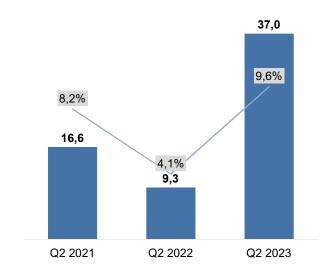


UNITS SOLD

In units



ADJ. EBITDA & EBITDA MARGIN





PRODUCTMIX IN LINE WITH MARKET TREND

H1 2023 REVENUE DRIVEN BY MOTORIZED VEHICLES

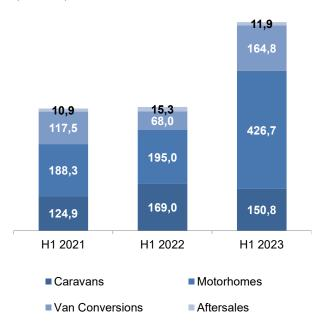
REVENUE PER SEGMENT

(in EUR mill.)



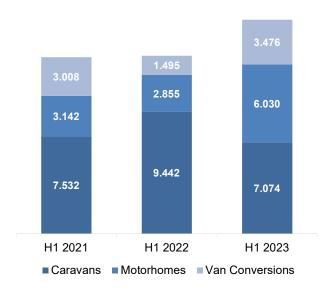
REVENUE PER CATEGORY

(in EUR mill.)



UNITS PER CATEGORY

(in units)

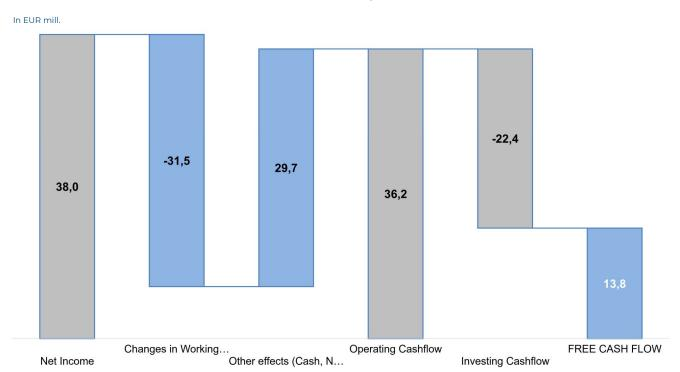




CASH FLOW DEVELOPMENT

H1 2023

FREE CASHFLOW WALK – JUNE 30, 2023

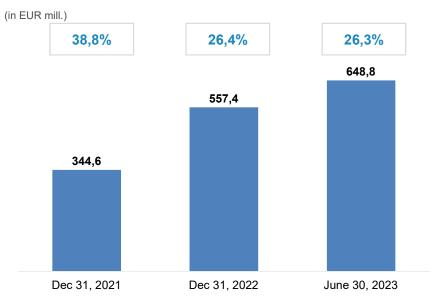




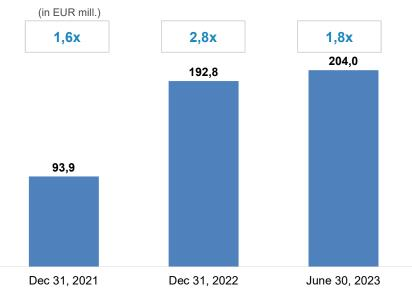
H1 2023 FINANCIAL KPI'S

EQUITY RATIO AND NET DEBT RATIO

TOTAL BALANCE SHEET & EQUITY RATIO



NET DEBT & NET DEBT RATIO



OUTLOOK 2023 H1 2023 RESULTS

Based on the order backlog of EUR 1.3 billion as of the end of December 2022, as well as the expected positive product mix effects and the changed purchasing strategy for chassis (see section "Supplier management"), the Management Board expects **strong revenue growth**, before price increase effects, in the 2023 financial year. Price increases towards dealers of the Knaus Tabbert Group are generally planned in a range of 6-8 % in the 2023 financial year. Profitability, expressed in terms of adjusted EBITDA and the adjusted EBITDA margin, will improve significantly as a result of targeted revenue growth and the resulting economies of scale and improved product mix.

In summary, the Management Board of Knaus Tabbert AG expects strong revenue growth compared to the previous year and an *adjusted EBITDA margin ranging between 7.5 % and 8.5* % for the 2023 financial year. However, this requires an easing of the supply chains and, consequently, the availability of components and other materials in line with the carefully considered planning premises.

This outlook is an excerpt from the financial report 2022



ONE STEP > AHEAD

LEGAL DISCLAIMER

The facts and information contained herein constitute forward-looking statements as of the date they were made and based upon assumptions as to future events or circumstances that may not prove to be complete or accurate. By their nature, these statements involve risk and uncertainty because they relate to events and depend on circumstances that will occur in the future and are difficult to predict.

Therefore, actual outcomes or results may differ materially from what is expressed, implied or forecasted in these statements. Neither KNAUS TABBERT AG nor any of its directors, officers, employees or advisors nor any other person makes any representation or warranty, expressed or implied, as to the accuracy or completeness of the facts and information contained in this document or the related oral presentation thereof, including responses to questions following the presentation. Neither KNAUS TABBERT AG nor any of its directors, officers, employees and advisors nor any other person shall have any liability whatsoever for loss howsoever arising, directly or indirectly, from any use of this document, the facts and/or information. Whilst all reasonable care has been taken to ensure the facts stated herein are accurate and that the assumptions and opinions contained herein are fair and reasonable, this document is selective in nature and is intended to provide an introduction to, and overview of, the business of KNAUS TABBERT AG as of the date this document was made.

Where any information and statistics are quoted from any external source, such information or statistics should not be interpreted as having been adopted or endorsed by KNAUS TABBERT AG as being accurate.

